## **GRAPHTEC**



## Flatbed Cutting Plotters

## FCX2000 FC4500 SERIES SERIES

## Work Smarter, Not Harder.

The Graphtec FCX2000 is the ultimate solution for prototyping and small production runs of rigid materials without the use of a cutting die.

Reduce media waste / processing time with Graphtec's precision cutting and dedicated software.

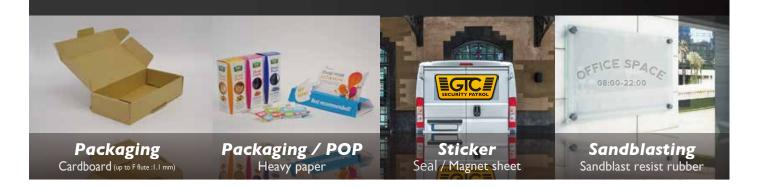
Added offline (USB) operation\* I enables users of all skill levels to easily process materials.





# Expanded industrial application

Precision cutting is achieved by enhancements to the rigidity of the moving mechanism reduces deflection due to pressure during cutting. This has enabled new functions succreasing / scoring lines. Graphtec flatbed cutting plotters meet the wide variety of appused in prototyping and short production runs of packaging and industrial materials.



### Enhanced functions for higher productivity and work efficiency

#### ■ Offline operation supported by use of USB flash memory (FCX2000 Series Only)

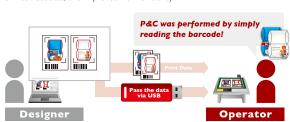
#### Offline operation using USB flash memory

Plot data is created from the design by using Cutting Master 4 or Graphtec Pro Studio, then the data is saved to USB flash memory. The plot data file can be selected from the USB by menu operation on the plotter, then cutting is performed. This simplified workflow enables users to operate without a computer.



#### Data management using barcode function with USB flash memory

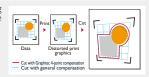
In Print & Cut (referred to as "P&C") operation, the cutting data is automatically selected from USB flash memory by scanning the barcode printed on the media then performs contour cutting. This prevents the usage of incorrect data, and improves work efficiency.



#### ■ Enhanced ARMS (Advanced Registration Mark Sensing system) for improved productivity of P&C applications

## Four-point compensation Precise cutting even of distorted printed graphics

This feature compensates for any skewing or distortion in printed graphics to ensure precise contour cutting.



#### Reverse side Cutting/Creasing using ARMS

Cutting and creasing of printed graphics is possible even on the reverse side of the media. This prevents any scratches or damage to the printed graphic. On the FCX2000 Series, operation is simple using **Cutting Master 4** or **Graphtec Pro Studio**.

#### **Automatic ARMS Sensitivity Adjustment**

Marks are detectable when there is reasonable contrast against the background. For example, a white mark on a colored background.

#### Supported by standard crop marks (FCX2000 Series only) special marks are not required for cutting

P&C is performed by printing the industry standard crop marks. Adding special marks with Graphtec software is not necessary. Operation is simple when crop mark information is entered within **Cutting Master 4** software.



#### ARMS Copy function

After data is sent the first time, it can be copied multiple times without a PC. In the FC $\times$ 2000 Series, the first four marks are scanned on the first sheet, and only the first mark in subsequent sheets. This improves productivity by shortening scan detection time.

#### Expanded cutting area (FCX2000 Series only)

This function expands the cutting area to include objects outside of the area enclosed by registration marks. Production efficiency is enhanced by reducing media waste.



#### Improved application software

The cutting plotter is ready for use with the supported software, with other advanced features available via plug-ins and optional software.

**Cutting Master 4** 



**Cutting Master 4** is Graphtec plug-in software for Adobe Illustrator and CorelDRAW Graphics Suite. It sends cut data to the plotter and includes a variety of functions such as: preview, registration mark creation, tool conditions, cut job settings and more. Cutting **Master 4** is easy to use and enables you to get the best performance from your plotter.



### Graphics design software Graphtec Pro Studio

Win

Easy-to-use application software for creating original designs. It has enhanced functions such as auto-shapes, shading, and editing functions. It can also configure the cutting conditions and other settings on the plotter. Importing of EPS, Ai\*, CMX\*, and PDF\* file types are supported. Graphics created with other popular design software can be imported into the software. \* It is available on the Graphter Pro Studio



For MAC OS user

Included Graphtec Studio

Advanced software

#### Option Graphtec Pro Studio Plus

Graphtec Pro Studio Plus is the enhanced edition of Graphtec Pro Studio, It is optional software with functions for improving productivity and advanced design. Additional functions include: transformation of characters and graphics, automatic sequence number insertion, barcode creation, templates for rhinestone creation, nesting, directional change of cutting lines, changing cutting order, and



#### Table size and Media hold-down method

#### FCX2000 SERIES FC4500 SERIES FCX2000-60 FCX2000-120 FC4550-50 610 Vacuum suction

FCX2000-180 1800 Vacuum suction

#### ■ Vacuum suction system

Holds media using external pump (blower). This option is most suitable for heavy or thicker materials.

#### ■ Electrostatic adsorption system

Holds media by electrostatic that is generated by electrodes arranged inside the panel. This option is most suitable for cutting light weight materials.

# Cling mat



#### Cling mat system

For holding a wide variety of media, there are two types of cling mat available. CM-0004 holds film based media. CM-0005 is used for paper based media. CM-0005 is made with soft plastic, which creates better creasing lines compared to our existing models.





CM-0004

CM-0005

#### Provided tools suitable for many applications

#### Creasing / scoring tool

PM-CT-002 is a new tool. This reduces peeling and cracking on the printed surface during the creasing/scoring



#### ■ Loupe for cutting blade

The Loupe is a standard accessory used to easily adjust extruded blade length with the PHP33 and PHP35 blade holders. (It is a attached to the FCX2000 as standard accessory.)





Specification	ons									
Model name		FCX2000-60VC	FCX2000-120VC	FCX2000-180VC	FCX2000-120ES (*1)	FC4550-50	FC4510-60			
Configuration		Digital servo system, Flatbed								
Media hold-down	n method	Vacuum suction Electrostatic Cling mat / Adhesive sheet								
Effective cutting	area	610 mm x 920 mm	1,200 mm x 920 mm	1,800 mm x 920 mm	1,200 mm x 920 mm	590 mm x 430 mm	860 mm x 600 mm			
Mountable media	a (Y-axis)	950 mm 500 mm 666 mm								
Roll media suppr	ort	Roll media stocker (manual feeding), supported media; width: up to 950 mm, weight: up to 5 kg N/A								
Maximum cutting	g speed	400 mm/s (1 to 40 cm/s in 16 ste	ps), in all directions			750 mm/s (1 to 75 cm/s in 23 steps)				
Cutting force		Tool 1: Max. 4.9 N (500 gf)				Tool 1: Max. 5.88 N (600 gf)	Tool 1, Tool 2 :Max. 5.88 N (600 gf			
		Tool 2: Max. 9.8 N (1 kgf)		Tool 2: Max. 2.94 N (300 gf)						
Cutting force set	ttings	Tool 1: in 40 steps, Tool 2: in 40	steps			Tool 1: in 48 steps, Tool 2: in 30 steps Tool 1, Tool 2: in 48 steps				
Minimum charac	cter size	Approx. 10 mm square (varies w	ith character font and media)			Approx. 5 mm square (varies with the character font and media)				
Programmable re	esolution	on GP-GL mode: 0.1/0.05/0.025/0.01 mm, HP-GL™: 0.025 mm								
Distance accura	су	Max. 0.1% of the distance moved or 0.1 mm, whichever is larger (in plotting mode) (*2)  Max. 0.2% of the distance moved or 0.1 mm, whichever is larger (in plotting mode) (*2)								
Perpendicularity	,	Max 0.5 mm / 900 mm (in plotting	g mode)			Max. 0.3 mm / 430 mm	Max. 0.4 mm / 610 mm			
Repeatability		Max 0.1 mm (excluding contraction of media, in plotting/cutting mode) (*2)  Max. 0.1 mm (*2)								
Standard interfac	ces	RS-232C, USB2.0 (High-Speed), and Ethernet (10BASE-T/100BASE-TX)  RS-232C and USB2.0 (High-Speed)								
Buffer memory		2 MB								
Command sets GP-GL and HP-GL™ emulation (set by menu, or selects automatically by received data)					GP-GL and HP-GL™ emulation (set by menu)					
Number of tools		Two tools								
Cutting blade, pen, and tool types		Cutting blade (supersteel), Pens	(Water-based fiber-tip pen, oil-bas	Cutting blade (supersteel), Pens (oil-based ballpoint pen), and Creasing/scoring tool						
Others		ARMS, Reverse side Cutting/Creasing using ARMS, ARMS Copy function, Creasing, Cutting/creasing in multiple passes								
Power source		100 to 240 V AC, 50/60 Hz (Auto switching)								
Power consumpt	tion	Max. 140 VA		Max. 120 VA						
Operating environment		Temperature: +10 to +35 °C, Humidity: 35 to 75% RH (non-condensing)								
Guaranteed accuracy environment Temperature: +16 to +32 °C, Humidity: 35% to 70% RH (non-condensing)										
External dimensi	ions	1344 x 1409 x 930 mm	1934 x 1409 x 930 mm	2534 x 1409 x 930 mm	1934 x 1409 x 930 mm	857 x 780 x 200 mm	1172 x 968 x 200 mm			
[W x D x H] (Approx.)		(Including stand)	(Including stand)	(Including stand)	(Including stand)		(Not including stand)			
Weight (Approx.)		76 kg (Including stand) (*3)	99 kg (Including stand) (*3)	116 kg (Including stand) (*3)	93 kg (Including stand)	19 kg	27 kg (Not including stand)			
Compatible OS (*4)		Windows 10 / 8.1 / 8 / 7, Mac OS X 10.6 to macOS 10.12(Graphtec Studio: 10.6-10.12, Cutting Master 4 10.7-10.12)								
Supported softwa	are (*4) (*5)	Cutting Master 4, Graphtec Pro Studio, Graphtec Studio(for Mac)								
Compatible	Safety	UL60950-1/cUL, CE marking (Lo	UL60950-1/cUL, CE marking (Low voltage and EMC)							
Standards	EMC	FCC-A, EN55032-A FCC-A, EN55022-A								

Media type	FCX2000 Series				FC4500 Series			
Type of media	Thickness	Support cutting blade	60VC	120VC	180VC	120ES	4550-50	4510-60
Self-adhesive marking film	up to 0.25 mm	CB09UB		0	0	0		
(vinyl, fluorescent, reflective)	up to 0.25 mm	CB090B	0	0			I ~	
Heavy paper/board	up to 0.5 mm	CB15U, CB15U-K30	0	0	0	0	0	0
(pattern paper, oil board)	up to 1.0 mm	CB30UC	0	0	0	0		
Compressed foam sheet	up to 0.8 mm	CB15U-K30	0	0	0		0	0
Sandblast resist rubber	up to 1.0 mm	CB15U-K20	0	0	0	0	0	0
Cardboard (F/G flute)	up to 1.1 mm	CB30UC	0	0	0	0		
Cardboard (170 liule)		CB15U-K30	0	0	0	0	0	0
Clear sheet for plastic boxes	up to 0.5 mm	CB15U	0	0	0	0	0	0
Glear Sheet for plastic boxes	up to 1.0 mm	CB15U-K30	0	0	0		0	0
High-intensity reflective film	up to 0.5 mm	CB15UA	0	0	0		0	0
riigir-interisity reflective film	up to 1.0 mm	CB15UA-K30	0	0	0		0	0

O: Availabl	ie
-------------	----

Item	Part number	FCX2000 Series		Description	Package
Cutting blade	PHP33-CB09N-HS	0	0	For CB09U series blade	1 set/pack
holder	PHP33-CB15N-HS	0	0	For CB15U series blade	1 set/pack
	PHP35-CB09-HS	0	0	For CB09U series blade	1 set/pack
	PHP35-CB15-HS	0	0	For CB15U series blade	1 set/pack
	PHP34-CB30-HS	0		For CB30UC cutting blade	1 set/pack
Cutting blade	CB09UB-5	0	0	0.9mm dia. 45°, Supersteel	5 blades/pack
	CB09UB-K60-5	0	0	0.9mm dia. 60°, for thin film	5 blades/pack
	CB15U-5	0	0	1.5mm dia. 45°, for thick film	5 blades/pack
	CB15U-K30-5	0	0	1.5mm dia. 30°, for sandblast resist rubber	5 blades/pack
	CB15U-K20-2SP	0	0	1.5mm dia. 20°, for sandblast resist rubber	2 blades/pack
	CB15UA-5	0	0	1.5mm dia. 45°, for high intensity reflective film	5 blades/pack
	CB15UA-K30-5	0	0	1.5mm dia. 30°, for high intensity reflective film	5 blades/pack
	CB30UC-1	0		3.0mm dia. 45°, for cardboard	1 blade/pack
Loupe	PM-CT-001	0	0	Checking blade length, for PHP33 and PHP35 series	1 set/pack
Creasing/	CP-001	0	0	Stick type, for heavy paper	1 set/pack
Scoring tool	CP-002	0		Roller type (R0.2), for heavy paper	1 set/pack
	CP-003	0		Roller type (R0.6), for cardboard	1 set/pack
	PM-CT-002	0	0	Ball on tip of stick, for heavy paper	1 set/pack
Fiber-tip pen,	KF700-BK	0	0	Water-based fiber-tip pen, Black	10 pens/pack
pen holder	KF700-RD	0	0	Water-based fiber-tip pen, Red	10 pens/pack
	KF700-BL	0	0	Water-based fiber-tip pen, Blue	10 pens/pack
	PHP31-FIBER	0	0	Pen holder for KF700 series pen	1 set/pack
Ballpoint pen,	KB700-BK	0	0	Oil-based ballpoint pen, Black	10 pens/pack
pen holder	PHP34-BALL	0	0	Pen holder for the KB7000-BK pen	1 set/pack
Adhesive sheet,	CM-0003-R1A	0	0	Adhesive sheet, supplying in roll (size 545 mm x 20 m)	1 roll/pack
Cling mat	CM-0004	0	0	Cling mat for film based materials, size 435 x 610 mm	2 sheets/pack
	CM-0005	0	0	Cling mat for paper based materials, size 435 x 610 mm	2 sheets/pack

FCC-A, EN55022-A				
Standard accessories				
FCX2000 series				
Item	Q'ty	Description		
Power cable	1 pc.	The type of cable is different by destination		
Cutting blade holder	1 set	PHP35-CB15-HS		
Cutting blade	1 set	CB15U (2 blades), CB15U-K30 (5 blades)		
Loupe	1 pc.	PM-CT-001, for checking blade length		
Fiber-tip pen	1 set	KF700-BK (Black) and PHP31-FIBER (pen holder)		
Height adjustment tool	1 set	For adjusting position of tool head (plate, key wrench)		
USB cable	1 pc.	Length 2.9 m		
Roll media stocker	1 set	Loadable media: width up to 950 mm, weight up to 5 kg		
Stand	1 set	Legs of the stand (Connecting bar is packed with main unit		
DVD-ROM	1 pc.	User's manual, Windows driver		
Printed document	1 set	Quick guide, Safety manual		
Durable flexible hose	1 pc.	For VC models only, 1.5 to 5 m (shrinked/extended)		
		Connection bore diameter: 50mm		
Hose band	2 pcs.	For VC models only, to fix the hose		

FC4500 series			
Item	Q'ty	Description	
Power cable	1 pc.	The type of cable is different by destination	
Cutting blade holder	1 pc.	PHP33-CB15N-HS	
Cutter Blade	1 pc.	CB15U-2 (2 blades/pack)	
Ballpoint pen	1 set	KB700-BK (Black) and PHP34-Ball (pen holder)	
Creasing tool	1 pc.	CP-001, For FC4510-60 only	
Cling mat	1 each	CM-0004 and CM-0005 for FC4550-50	
	2 each	CM-0004 and CM-0005 for FC4510-60	
Media positioning seal	1 set	Indicating the reference point for loading media	
USB cable	1 pc.	Length 2.9 m	
DVD-ROM	1 pc.	User's manual, Windows driver	
Printed document	1 set	Quick Start Guide, Safety manual	

Option								
Item	Part number	Description						
Panel for	OPH-A35	10 mm vacuum hole pitch for 60VC						
VC model (*)	OPH-A36	10 mm vacuum hole pitch for 120VC						
	OPH-A37	10 mm vacuum hole pitch for 180VC						
Application	Graphtec Pro Studio Plus	Advanced edition of Graphtec Pro Studio						
Software								
Stand	ST0032	For FC4510-60						

<sup>(\*:</sup> Factory installed option)

- \*1 Available in a limited region. Please contact your local representative of Graphtec.
  \*2 When operated with Graphtec specified media and conditions.
  \*3 Pump (blower) for vacuum suction media hold-down system is not included.
  \*4 For more information about Windows and Macintosh compatibility, please check the website or contact your local representative of Graphtec.
  \*5 The software can be used by downloading from Graphtec website.

   Brand names and product names listed in this brochure are the trademarks or registered trademarks of their respective owners.
- Items mentioned are subject to change without notice. For more information about product, please check the web site or contact your local representative.

For safe operation of equipment Before use, please read the user manual and operate properly in accordance with the description.
To avoid malfunction or an electric shock by current leakage or voltage, please ensure a ground connection and use according to the specification.



17462 Armstrong Ave. Irvine, CA 92614

Sales: 949.770.6010 Tech Support: 949.860.4050

Email: cp.sales@graphtecamerica.com

